# Proton momentum distributions and elastic electron scattering form

## factors for some Ge isotopes

## Al- Rahmani A. A., Kaddoori F. F.

Department of Physics, College of Science for Woman, University of Baghdad,

Baghdad, Iraq

E-mail: a.alrehmani@yahoo.com

### Abstract

### Key words

The proton momentum distributions (PMD) and the elastic electron scattering form factors F(q) of the ground state for some even mass nuclei in the 2p-1f shell for <sup>70</sup>Ge, <sup>72</sup>Ge, <sup>74</sup>Ge and <sup>76</sup>Ge are calculated by using the Coherent Density Fluctuation Model (CDFM) and expressed in terms of the fluctuation function (weight function)  $|F(x)|^2$ . The fluctuation function has been related to the charge density distribution (CDD) of the nuclei and determined from the theory and experiment. The property of the long-tail behavior at high momentum region of the proton momentum distribution has been obtained by both the theoretical and experimental fluctuation functions. The calculated form factors F (q) of all nuclei under study are in good agreement with those of experimental data throughout all values of momentum transfer q.

Density distributions, elastic electron scattering form factors, momentum distributions, 2p-1f shell nuclei, Coherent Density Fluctuation Model (CDFM).

### Article info.

Received: Oct. 2016 Accepted: Nov. 2016 Published: Mar. 2017

توزيعات الزخوم البروتونية وعوامل التشكل المرنه لبعض نظائر الجرمانيوم الطاف عبد المجيد الرحماني، فرح فارس قدوري قسم الفيزياء، كلية العلوم للبنات، جامعة بغداد، بغداد، العراق

فسم الفيرياء، كليه العلوم للبنات، جامعه بعداد، بعداد، العر

#### الخلاصة

تم حساب كل من توزيعات زخم البروتونات وعوامل التشكل للاستطارة الالكترونيه المرنة للحالة الارضية لبعض النوى الزوجية الواقعة ضمن القشرة النووية 2P-1F للنظائر (Ge<sup>,70</sup>Ge<sup>,72</sup>Ge) و <sup>76</sup>Ge) حيث تم التعبير عنها بدلالة دالة التموج. ترتبط دالة التموج مع توزيعات كثافة البروتونات وتم حسابها من النتائج النظرية والعملية لتوزيعات كثافة البروتونات. وقد تميزت نتائج توزيعات زخم البروتونات المعتمدة على دالة التموج النظرية والعملية بصفة الذيل الطويل عند منطقة الزخم العالي. ان حساب عوامل التشكل الطولية لاستطارة الالكترون المرنة لجميع النوى النظرية تتفق مع النتائج العملية للنوى.

### Introduction

The study of momentum distribution is important tool for studying the ground state properties of nuclei, especially the momentum distribution of protons [1]. This is measured in the framework of the coherent density fluctuation model (CDFM), which is exemplified by the work of Antonov et al. [2, 3]. There is no method for directly measuring the proton momentum distribution PMD in

1

The nuclei. quantities that are measured by particle-nucleus and nucleus-nucleus collisions are the cross sections of different reactions, and these contain information on the PMD of target nucleus. The experimental evidence obtained from inclusive and exclusive electron scattering on nuclei establish the existence of long- tail behavior of the PMD at high momentum region (k  $\geq 2 fm^{-1}$ ) [4-6]. The mean field theories cannot describe correctly the form factor F(q)and the PMD simultaneously [7] and they exhibit a steep- slope behavior of the PMD at high momentum region. In fact, the PMD depends a little on the effective mean field considered due to its sensitivity to the short rang and tensor nucleon-nucleon correlations [7, 8] which are not included in the mean field theories. In the CDFM, the local charge density distribution (CDD) and the PMD are simply related and expressed in terms of an experimentally obtainable fluctuation function (weight function)  $(f(x))^2$ . A lot of experimental and theoretical work on elastic and inelastic electron scattering at different energies has provided detailed information on the charge density distribution of the nuclear ground state and on the energy, strength, and quantum numbers of the excited states produced by single collective excitation particle or mechanisms [9-12]. The interest in charge densities result from that, they can provide more detailed information for the internal structure of nuclei, because they are directly related to the wave functions of protons that is important keys for many calculations in nuclear physics [13, 14]. There are several theoretical methods used to studv elastic electronnucleus scattering, such as the plan-wave Born approximation (PWBA), the eikonal approximation and the phase-shift analysis method [15-19]. The PWBA method can give qualitative results and has been used widely for its simplicity. To include the Coulumb distortion effect, which is neglected in PWBA, the other two methods may be used. In the last few years, some theoretical studies of elastic electron scattering off exotic nuclei have been performed. Wang et al. [15, 16] studied such scattering along some isotopic and isotonic chains by combining the approximation eikonal with the

relativistic mean field theory. Karataglidis and Amos [18] have studied the elastic electron scattering form factors. longitudinal and transverse, from exotic (He and Li) isotopes and from B nucleus using large space shell models. Al-Rahmani and Hussien [20] have studied the CDD and elastic electron scattering form factors of some 2s-1d shell nuclei using the PWBA and demonstrated that the inclusion of the higher 1f-2p shell in the calculation leads to produce a good result in comparison with those of the experimental data. Hamoudi et al. [21] have been calculated elastic electron scattering form factor (EESFF) and the nucleon momentum distribution (NMD) of the ground state for p-shell nuclei with Z=N such as  $({}^{6}Li, {}^{10}B, {}^{12}C \text{ and } {}^{14}N$ nuclei). Besides, the weight functions have expressed in terms of nucleon density distribution of the nuclei and the coherent density fluctuation model has expressed in term weight function  $|\mathbf{f}(\mathbf{x})|^2$ and measured from the experiment and the theory. Their results appeared a good agreement with the experimental results. AL-Rahmani A.A. [22] have been calculated the G.S. elastic charge form proton factors and momentum distribution for the upper region of the 2S-1d shell nuclei like (<sup>35</sup>CI, <sup>37</sup>CI and <sup>39</sup>K). At the same year, also, AL-Rahmani A.A. [22] have measured the nucleon momentum distributions and elastic electron scattering form factor of the ground state for some odd 2s-1d shell nuclei like (19F,25Mg,27Al and <sup>29</sup>Si) by using the coherent density fluctuation model and expressed in terms of the fluctuation function (weight function) $|f(x)|^2$ . In addition, through her works she found that the inclusion of the quadrapole form factors  $F_{C2}(q)$  in all nuclei under study which was described by the undeformed 2S-1d shell nuclei, was essential for obtained a notable accordance between the experimental and theoretical form factors. It is important to point out that all above calculations obtained in the framework of CDFM proved a high momentum tail in the PMD. Elastic electron scattering from <sup>40</sup>Ca nucleus was also investigated in [23], where the calculated elastic differential cross sections  $ds/d\Omega$  are in good agreement with those of experimental data.

The aim of the present work is to derive an analytical expression for the CDD applicable throughout all 2p-1f shell nuclei based on the use of the single particle harmonic oscillator wave functions and the occupation numbers of the states. The derived form of the CDD is employed in determining the theoretical weight function  $|f(x)|^2$  which is then used in the CDFM to study the PMD and elastic scattering form factors F(q) for some 2p-1f shell nuclei for <sup>70</sup>Ge, <sup>72</sup>Ge, <sup>74</sup>Ge and <sup>76</sup>Ge isotopes. It is found that the theoretical weight function based on the derived CDD is capable to give information about the PMD and elastic

charge form factors as do those of experimental data.

# Theory

The charge density distribution of one –body operator can be written respectively, as [21]

$$\rho_{c}(r) = \frac{1}{4\pi} \sum_{nl} \zeta_{nl} 2(2l+1) |R_{nl}(r)|^{2} (1)$$

where  $\rho_c(r)$  is the charge density distribution of nuclei,  $\zeta_{nl}$  is the proton occupation probability of the state nl ( $\zeta_{nl} = 0$  or 1 for closed shell nuclei and  $0 < \zeta_{nl} < 1$  for open shell nuclei) and  $R_{nl}(r)$  is the radial part of the single-particle harmonic oscillator wave function. To derive an explicit form for the CDD of 1f - 2p shell nuclei, it is supposed that there is a core of filled 1s and 1p and 1d shells and the proton occupation numbers in 2s, 1f and 2p shells are equal to  $(2-\alpha), \beta$  and  $(Z-20-\beta+\alpha),$ respectively, for (<sup>70</sup>Ge, <sup>72</sup>Ge, <sup>74</sup>Ge and <sup>76</sup>Ge), instead of 2, (Z - 20) and 0 as in the simple shell model. Using this assumption in Eq. (1), we get:-

$$\rho_{c}(r) = \frac{1}{4\pi} \left\{ 2 |R_{10}(r)|^{2} + 6 |R_{11}(r)|^{2} + 10 |R_{12}(r)|^{2} + (2 - \alpha) |R_{20}|^{2} + \beta |R_{13}|^{2} + (Z - 20 - \beta + \alpha) |R_{21}|^{2} \right\}$$
(2)

where Z is the atomic number of nuclei, the parameter  $\alpha$  characterizes the deviation of the proton occupation numbers from the prediction of the simple shell model ( $\alpha = 0$ ), the parameter  $\beta$  is assumed as a free parameter to be adjusted in order to obtain the agreement with the experimental charge density distribution. After introducing the form of  $R_{nl}(r)$  with a harmonic oscillator size parameter *b* in Eq. (2), an analytical form for the ground state CDD of the 1f - 2p shell nuclei is expressed as

$$\rho_{c}(r) = \frac{e^{-r^{2}/b^{2}}}{\pi^{3/2}b^{3}} \{ (5 - \frac{3}{2}\alpha) + [\frac{11}{3}\alpha + \frac{5}{3}(Z - 20 - \beta)](\frac{r}{b})^{2} + [4 - 2\alpha - \frac{4}{3}(Z - 20 - \beta)](\frac{r}{b})^{4} + [\frac{8}{105}\beta + \frac{4}{15}(Z - 20 - \beta) + \frac{4}{15}\alpha](\frac{r}{b})^{6} \}$$
(3)

The mean square charge radius (MSR) of the considered 1f-2p shell nuclei can be written as: [2, 3]

$$\langle r^2 \rangle = \frac{4\pi}{Z} \int_0^\infty \rho_c(r) r^4 dr$$
 (4)

The normalization condition of the  $\rho_c(r)$  is given by [2, 3]

$$Z = 4\pi \int_{0}^{\infty} \rho_{c}(r)r^{2}dr$$
 (5)

And the corresponding MSR is

$$\left\langle r^{2}\right\rangle = b^{2}\left\{\frac{9}{2} - \frac{30}{Z} + \frac{\alpha}{Z}\right\}$$
(6)

The central  $\rho_c(r=0)$  is obtained from Eq. (3) as

$$\rho_c(0) = \frac{1}{\pi^{3/2} b^3} \left\{ 5 - \frac{3}{2} \alpha \right\}$$
(7)

The parameter  $\alpha$  can be determined from the central CDD of Eq. (6) as

$$\alpha = \frac{2}{3} \left\{ 5 - \pi^{3/2} b^3 \rho_c(0) \right\}$$
(8)

In Eq. (8), the values of the central density,  $\rho_c(0)$ , are taken from the

experiments while the harmonic oscillator size parameter b is chosen in away so that to reproduce the experimental root mean square charge radii  $\langle r^2 \rangle_{exp}^{1/2}$  of the considered nuclei. experimental charge density The distribution of the FB is given by [24].

$$\rho(r) = \begin{bmatrix} \sum_{v} a_{v} j_{0}(v\pi r/R) & \text{for } r \leq R \\ 0 & \text{for } r \geq R \end{bmatrix}$$
(9)

denoted  $j_0(\upsilon \pi r/R)$ Bessel the function of order zero.

The PMD n(k), for the 1f - 2p shell nuclei is studied by using two distinct methods. In the first method, it is determined by the shell model using the single-particle harmonic oscillator wave functions in momentum representation and expressed as:

$$n(k) = \frac{b^3 e^{-\frac{x^2}{b^2}}}{\pi^{3/2}} \begin{bmatrix} 5 - \frac{3}{2}\alpha + \{\frac{11}{3}\alpha + \frac{5}{3}(Z - 20 - \beta)\}(\frac{x}{b})^2 \\ + \{4 - 2\alpha_1 - \frac{4}{3}(Z - 20 - \beta)\}(\frac{x}{b})^4 \\ + \frac{8}{105}\beta + \frac{4}{15}(Z - 20 - \beta) + \frac{4}{15}\alpha\}(\frac{x}{b})^6 \end{bmatrix}$$
(10)

while in the second method, the n(k)can be determined by the CDFM, where the mixed density is given by [2,3]

$$\rho(\vec{r},\vec{r}') = \int_{0}^{\infty} \left| f(x) \right|^{2} \rho_{x}(\vec{r},\vec{r}') dx \qquad (11)$$

since

$$\rho_{x}(\vec{r},\vec{r}') = 3\rho_{0}(x)\frac{j_{1}(k_{F}(x)|\vec{r}-\vec{r}'|)}{k_{F}(x)|\vec{r}-\vec{r}'|} \times \theta\left(\vec{x} - \frac{|\vec{r}+\vec{r}'|}{2}\right)$$
(12)

is the density matrix for Z protons uniformly distributed in the sphere with radius and density х  $\rho_0(x) = 3Z / 4\pi x^3$ . The Fermi momentum is defined as [2, 3]

$$k_F(x) = \left(\frac{3\pi^2}{2}\rho_0(x)\right)^{1/3} \equiv \frac{V}{x}; \quad V = \left(\frac{9\pi}{8}\right)^{1/3} (13)$$

and the step function  $\theta$ , in Eq. (12), is defined by

$$\theta(y) = \begin{cases} 1, & y \ge 0\\ 0, & y < 0 \end{cases}$$
(14)

According to the density matrix definition of Eq. (11), one-particle density  $\rho(r)$  is given by its diagonal element as [21, 22]

$$\rho_{c}(r) = \rho_{c}(r, r')|_{r=r'} = \int_{0}^{\infty} |f(x)|^{2} \rho_{x}(r) dx$$
(15)

In Eq. (15),  $\rho_x(r)$  and  $|f(x)|^2$  have the following forms [2, 3]

$$\rho_x(r) = \rho_0(x)\theta(x - |\vec{r}|)$$
(16)

$$\left| f(x) \right|^{2} = \frac{-1}{\rho_{0}(x)} \frac{d\rho_{c}(r)}{dr} \Big|_{r=x}$$
(17)

The weight function  $|f(x)|^2$  of Eq. (17), determined in terms of the ground state  $\rho_c(r)$ , satisfies the following normalization condition [2, 3]

$$\int_{0}^{\infty} |f(x)|^2 dx = 1$$
 (18)

and holds only for monotonically decreasing  $\rho_c(r)$ , i.e.  $\frac{d\rho_c(r)}{dr} < 0$ . On the basis of Eq. (15), the PMD

$$n(k) = \int_{0}^{\infty} |f(x)|^{2} n_{x}(k) dx, \qquad (19)$$

where

$$n_{x}(k) = \frac{4}{3}\pi x^{3}\theta \left(k_{F}(x) - \left|\vec{k}\right|\right)$$
(20)

n(k), is given by [2, 3]

is the Fermi-momentum distribution of the system with density  $\rho_0(x)$ . By means of Eqs. (17), (19) and (20), an explicit form for the PMD is expressed in terms of  $\rho_c(r)[2, 3]$  as

$$n^{CDFM}(k:[\rho_c]) = \left(\frac{4\pi}{3}\right)^2 \frac{4}{Z} \times \left[6\int_0^{V/k} \rho_c(x) x^5 dx - \left(\frac{V}{k}\right)^6 \rho_c\left(\frac{V}{k}\right)\right]$$
(21)

with normalization condition

$$Z = \int n^{CDFM} (k) \frac{d^{3}k}{(2\pi)^{3}}$$
(22)

while the experimental weight functions for <sup>70</sup>Ge and <sup>72</sup>Ge determined

the two- parameter Fermi (2PF) and for <sup>74</sup>Ge and <sup>76</sup>Ge the Fourier- Bessel (FB), thus, yields respectively.

$$\left|f(x)\right|_{2pF}^{2} = \frac{4\pi x^{3} \rho_{0}}{3A_{z}} \left(1 + e^{\frac{x-c}{z}}\right)^{-2} \exp\left(\frac{x-c}{z}\right)$$
(23)

$$\left|f(x)\right|_{FB}^{2} = -\sum_{\upsilon} \frac{4\pi x^{3}}{3Z} a_{\upsilon} \left[\frac{\cos(\upsilon \pi x/R)}{x} - \frac{\sin(\upsilon \pi x/R)}{x(\upsilon \pi x/R)}\right]$$
(24)

where the values of parameters c, z and  $a_{\nu}$  in above equations are taken from experimental data [24] while the constant  $\rho_0$  is determined from the normalization of Eq. (5).

The elastic monopole charge form factors  $F_{CO}(q)$  of the target nucleus are also expressed in the CDFM as [2, 3]:

$$F_{Co}(q) = \frac{1}{Z} \int_{0}^{\infty} |f(x)|^{2} F(q, x) dx \qquad (25)$$

Where the form factor of uniform charge density distribution is given by [2, 3]

$$F_{Co}(q) = \frac{3Z}{(qx)^2} \left[ \frac{\sin(qx)}{(qx)} - \cos(qx) \right]$$
(26)

Inclusion of the correction due to the finite nucleon size  $f_{fs}(q)$  and the

center of mass correction  $f_{cm}(q)$  in the calculation requires multiplying the form factor of Eq. (25) by these corrections Here,  $f_{fs}(q)$  is considered as free nucleon form factor which is assumed to be the same for protons and neutrons [25]

$$f_{fs}(q) = e^{-0.43q^2/4}$$
(27)

The correction  $f_{cm}(q)$  remove the spurious state arising from the motion of the center of mass when shell model wave function is used and is given by [25]

$$f_{cm}(q) = e^{\frac{q^2 b^2}{4A}}$$
(28)

Multiplying the right hand side of Eq. (26) by these corrections yields:

$$F_{Co}(q) = \frac{1}{Z} \int_{0}^{\infty} |f(x)|^{2} F(q, x) dx f_{fs}(q) f_{cm}(q).$$
(29)

It is important to point out that all physical quantities studied above in the framework of the CDFM such as n(k) and  $F_{Co}(q)$ , are expressed in terms of the weight function  $|f(x)|^2$ . In the previous work [2, 3], the weight function was obtained from the NDD, extracted by analyzing elastic electron-nuclei scattering experiments. In the present work, the theoretical weight function  $|f(x)|^2$  is expressed, by introducing the derived CDD of Eq. (3) in to Eq. (17), as

$$\left| f(x) \right|^{2} = \frac{8\pi x^{4}}{3Zb^{2}} \rho_{c}(x) - \frac{16x^{4}e^{-x^{2}/b^{2}}}{3Zb^{5}\pi^{\frac{1}{2}}} \left[ \frac{11}{6}\alpha + \frac{5}{6}(Z - 20 - \beta) + \frac{16}{2}(Z - 20 - \beta) + \frac{$$

## **Result and discussion**

In this study, the proton momentum distribution n(k) and elastic electron scattering form factors, F(q) are calculated by using CDFM, for some even 2p-1f shell nuclei, (such as: <sup>70</sup>Ge, <sup>72</sup>Ge, <sup>74</sup>Ge and <sup>76</sup>Ge) isotopes. The distribution  $n^{CDFM}(k)$  of Eq. (21) was calculated by means of the CDD which was obtained firstly from theoretical consideration, like in Eq. (3). And then secondly from experimental data (such as 2PF for <sup>70</sup>Ge and <sup>72</sup>Ge [24] and FB for <sup>74</sup>Ge and <sup>76</sup>Ge [10]). The size

parameters b is choice in such a way so as to imitate the experimental root mean square (rms) charge radii of nuclei. The values of  $\alpha$  are determined by Eq. (8). The values of b and  $(\alpha, \beta)$  simultaneously with value of the central densities  $p_{ex}(0)$  and the root mean square charge radii  $\langle r^2 \rangle_{exp}^{1/2}$ for <sup>70</sup>Ge, <sup>72</sup>Ge, <sup>74</sup>Ge and <sup>76</sup>Ge nuclei are present in Table 1 and 2.

Table 1: The value of various parameters employed to CDD.						
Nucleus	Type of CDL [10]	$  ho_{exp}(0)   $ $     (fm^{-3}) [10]   $ $     PW  eq.(7)   $	$< r^{2} >_{\exp}^{1/2}$ ( fm ) [10]			
<sup>70</sup> Ge	FB	0.07609876	4.043			
<sup>72</sup> Ge	FB	0.07443733	4.060			
<sup>74</sup> Ge	FB	0.07260928	4.075			
<sup>76</sup> Ge	FB	0.07106188	4.081			

Table 1: The value of various parameters employed to CDD.

Table 2: Calculated parameters used in Eq. (3), To calculate CDD and occupation number in 1f-2p of nucleus and the calculated  $< r^2 >_{cal}^{1/2}$ .

Nucleus	b	α	β	Occupation No. of 2s $(2-\alpha)$	Occupation No. of 1f $\beta$	Occupation No. of 2p $(Z-20-\beta+\alpha)$	$< r^2 >_{cal}^{1/2}$ (6)
<sup>70</sup> Ge	2.137	0.5747450	10.8	1.425255	10.8	1.774745	4.067287
<sup>72</sup> Ge	2.1459	0.6011081	10.9	1.3988819	10.9	1.7011181	4.050529
<sup>74</sup> Ge	2.150	0.6529107	11	1.3470893	11	1.6529107	4.073133
<sup>76</sup> Ge	2.161	0.6695636	11.04	1.3304364	11.04	1.6295636	4.079458

In Fig. 1, explore the dependence of the CDD (in  $fm^{-3}$ ) on r (in fm) for <sup>70</sup>Ge [Fig. 1(a)], <sup>72</sup>Ge [Fig. 1(b)], <sup>74</sup>Ge [Fig. 1(c)] and <sup>76</sup>Ge [Fig. 1(d)] nuclei. The solid and dotted curves are the measured charge density distributions of the treated nuclei by using Eq. (3) when  $\alpha \neq 0$  and  $\alpha = 0$ , respectively while the solid circles correspond to the experimental data [24]. It is noticeable that the dotted curves distribution are poor agreement with the experimental data, particular for small r. Introducing the parameters  $\alpha$ and  $\beta$  (i.e., taking into account the higher orbitals) into our calculations leads to a good agreement with the experimental data as demonstrated by the solid curves.

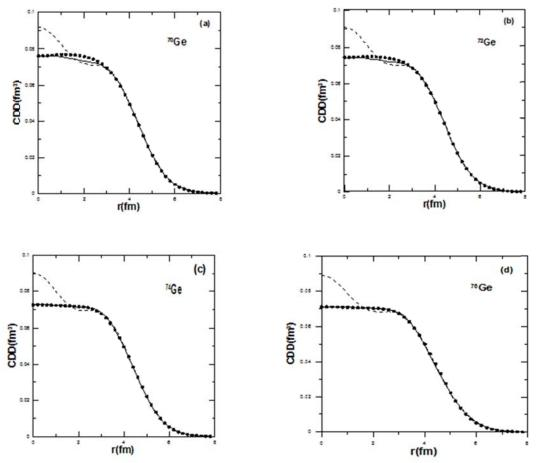


Fig. 1: The dependence of the CDD on r for  $(a)^{70}$ Ge,  $(b)^{72}$ Ge,  $(c)^{74}$ Ge and  $(d)^{76}$ Ge nuclei. the solid and dotted curves are the calculated CDD of the treated nuclei by using Eq. (3) when  $\alpha \neq 0$  and  $\alpha = 0$ , respectively whereas the solid circles are those fitted to the experimental data of Fourier-Bessel (FB) CDD [24].

2, display In Fig. we the dependence of the n(k) (in  $fm^3$ ) on k (in  $fm^{-1}$ ) for <sup>70</sup>Ge [Fig. 2(a)], <sup>72</sup>Ge [Fig. 2(b)], <sup>74</sup>Ge [Fig. 2(c)], and <sup>76</sup>Ge [Fig. 2(d)] nuclei. The long-dashed curves correspond to the PMD's of Eq. (10) evaluated by the shell model calculation used the single particle harmonic-oscillator wave function in the momentum space. The solid circles symbols and solid curves correspond to the PMD's obtained by CDFM of Eq. (21) employing the experimental and theoretical CDD, respectively. It is evident that the behavior of the dash distribution curves estimated by the shell model is in contrast with distributions imitated by the CDFM. The significant property

of the long-dashed distribution is the steep slope mode, when k is increases. This behavior is in disagreement with our studies [2, 3, 26, 27] and it is attributed to the fact that the ground state shell model wave function given in terms of Slater determinant does not take into account the major effect of the short range dynamical correlation functions. Hence, the short range repulsive features of the nucleonnucleon force are responsible for the high momentum behavior of the PMD [26, 7]. The property of long-tail behavior obtained by the CDFM, which is i n agreement with the studies [2, 3, 26, 27], is connected to the presence of high densities  $\rho_{x}(r)$ the decomposition of Eq. (15), though their fluctuation functions  $|f(x)|^2$  are small. The PMD of (<sup>70</sup>Ge, <sup>72</sup>Ge) nucleus present in Figs. 2 (a) and 2 (b), respectively. shows quite well agreement between the calculated data (the solid curve) and the experimental data (solid circles) up to  $k = 2.2 \text{ fm}^{-1}$ , while beyond this region they shows an explicit deviation between them. Besides, This deviation in PMD at large k may be interpreted by the deviation between the calculated charge density distribution of the (<sup>70</sup>Ge and <sup>72</sup>Ge) nuclei and those of the experimental two parameters Fermi by used the charge density equation:  $\rho(r) = \rho_0 / (1 + \exp((r - c) / z))$  where their parameter is listed in Table 3 [24]. Since this deviation affect greatly

the PMD's due to the dependence of the PMD on the employed CDD. The PMD of (<sup>74</sup>Ge) nucleus present in Fig. 2(c) shows a good agreement between the experimental data (solid circles symbols) and calculated data (solid curves), but there is slightly deviation between them. This deviation is in the two regions at  $(1.8 \text{ fm}^{-1} \le \text{k} \le$ 2.4 fm<sup>-1</sup>) and (2.6 fm<sup>-1</sup>  $\leq k \leq 4.3$  fm<sup>-1</sup>), respectively. The PMD of  $(^{76}Ge)$ nucleus present in Fig. 2 (d) shows a good agreement between the circles experimental data (solid symbols) and calculated data (solid curves), but there is slightly deviation between them. This deviation is in the regions at  $(2.4 \text{ fm}^{-1} \le k \le 4.3 \text{ fm}^{-1})$ .

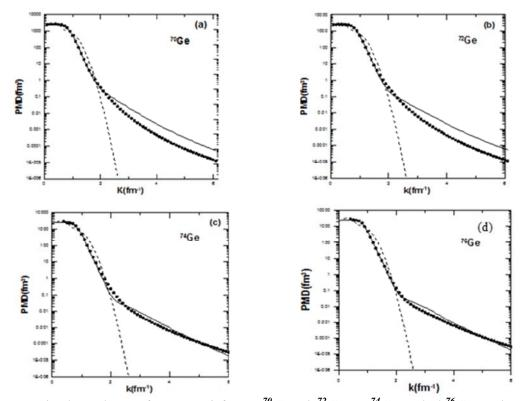


Fig. 2: The dependence of PMD on k for  $(a)^{70}$ Ge,  $(b)^{72}$ Ge,  $(c)^{74}$ Ge and  $(d)^{76}$ Ge nuclei. The long-dashed curves are the calculated PMD of Eq. (10) obtained by the shell model calculation using the single particle harmonic oscillator wave functions in the momentum representation. The solid circles symbols and solid curves distributions are the calculated PMD obtained in terms of the CDFM of Eq.(21) using the experimental 2PF of Eq.(23) and theoretical weight function for <sup>70</sup>Ge and <sup>72</sup>Ge of Eq. (30), respectively, and for <sup>74</sup>Ge and <sup>76</sup>Ge by using the experimental FB of Eq.(24) and theoretical weight function respectively.

Nuclei	Type of CDD [24]	c(fm) (24)	<i>z(fm)</i> (24)	$\langle r^2 \rangle_{exp}^{\frac{1}{2}}(fm)$ (24)
<sup>70</sup> Ge	2pF	4.44(2)	0.585(7)	4.07(2)
<sup>72</sup> Ge	2pF	4.45(2)	0.573(7)	4.05(3)

Table 3: The value of various parameters employed to CDD of 2PF for  $^{70}$ Ge and  $^{72}$ Ge.

The elastic electron scattering charge form factors for the considered nuclei are calculated in the framework of the (CDFM) through introducing the theoretical weight functions  $|f(x)|^2$  of Eq. (30) into Eq. (29). In Fig. 3, we present the dependence of the form factors F(q) on the momentum transfer q (in  $fm^{-1}$ ) for <sup>70</sup>Ge [Fig. 3(a)], <sup>72</sup>Ge [Fig. 3(b)], <sup>74</sup>Ge [Fig. 3(c)] and <sup>76</sup>Ge [Fig. 3(d)] nuclei, where the solid circles are representing experimental <sup>70</sup>Ge and data [10]. In Fig. 3(a) <sup>72</sup>Ge Fig. 3(b) shows that the

diffraction minima and maxima of the considered nuclei are reproduced in the correct places. While in Fig. (3c) <sup>74</sup>Ge and Fig. (3d) <sup>76</sup>Ge the third diffraction minimum of experimental data [10] is shifted slightly by about  $q = 0.5 fm^{-1}$  from the calculated one demonstrated by the solid curve which is located at  $q = 2.5 fm^{-1}$ . In all these Fig. 3, both the behavior and the magnitudes of the calculated form factors of these nuclei are in reasonable agreement with those of the experimental data.

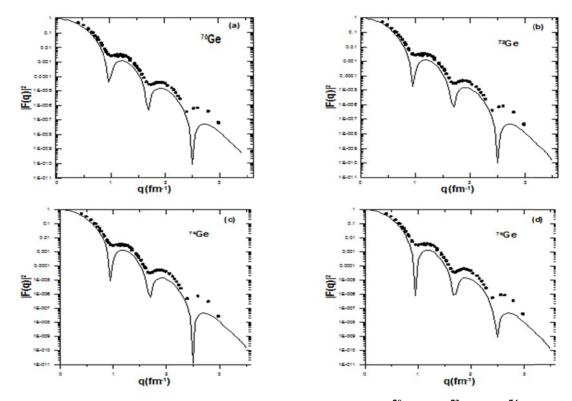


Fig. 3: Dependence of the charge form factors on q for (a) <sup>70</sup>Ge, (b) <sup>72</sup>Ge, (c) <sup>74</sup>Ge and (d) <sup>76</sup>Ge nuclei. The solid curve is the calculated F(q) of the Eq. (25). The filled circle symbols are the experimental data, taken from Ref. [10].

# Conclusions

The (PMD) and elastic electron scattering form factors, calculated in the framework of the (CDFM), are expressed by means of the weight function  $|f(x)|^2$ . The weight function, which is connected with the local density  $\rho(r)$ , was determined from experiment and from theory. The feature of the long-tail behavior of the (PMD) is obtained by both theoretical and experimental weight functions, which is in agreement with the other studies [2, 3, 26, 27] and is related to the existence of high densities  $\rho_{x}(r)$  in the decomposition of Eq. (15), though their weight functions are small. The experimental form factors for elastic electron scattering from <sup>70</sup>Ge, <sup>72</sup>Ge, <sup>74</sup>Ge and <sup>76</sup>Ge nuclei are well reproduced by the monopole form factors. It is noted that the theoretical (CDD) of Eq. (3) employed in the determination of the theoretical weight function of Eq. (30) is capable of reproducing information about the (PMD) and elastic form factors.

# Acknowledgment

We wish to thank Professor G. K. Mallot for providing us with the unpublished experimental data for the Germanium isotopes.

# Reference

[1] P. M. Morse and H. Feshbach, Methods of Theoretical Physics. Part 2, McGraw-Hill book Company, 1953, New York.

[2] A. N. Antonov, P. E. Hodgson, I. Zh Petkov., Nucleon Momentum and Density Distribution in Nuclei. Clarendon Press, Oxford, (1988) 1-165.

[3] A. N. Antonov, V. A. Nikolaev, I. Zh Petkov., Physik, A297 (1980) 257-260.

[4] R. D. Amado, Phys. Rev., C14 (1976) 1264.

[5] V. I. Komarov, G. E. Kosarey, H. Muler, D. Netzband, T. Stiehler, Phys. Lett., B 69 (1977) 37.

[6] R. A. Ridha, Elastic electron scattering form factors and nuclear momentum distributions in closed and open shell nuclei, M.Sc. Thesis, (2006) University of Baghdad.

[7] M. Traini and G. Orlandini, Physik Z., A321 (1985) 479-484.

[8] M. Dal Ri, S. Stringari, O. Bohigas, Nucl. Phys., A376 (1982) 81.
[9] T. Y. Donnelly and J. D. Walecka Ann., Rev. Nucl., Part. Sci. 25 (1975) 329.

[10] G. K. Mallot, Electron Scattering of Germanium and Muonic Atoms of Krypton as a Contribution to the Systematics of the Nuclear Charge Densities, Ph.D., thesis (1984) University of Mainz.

[11] G. Fricke, C. Bernhardt, K. Heiling, L. A. Schaller, L. Schellenberg, E.B. Shera, C. W. Jager, Nucl. Data Table, (1995) 60 -177.

[12] J Heisenberg and H P Blok Ann., Rev. Nucl., Part. Sci. 33 (1983) 569.

[13] R. Hofstadter, lectron Scattering and Nuclear Structure Rev. Mod. Phys. 28, (1956) 214.

[14] A. H. Wapstra, G. Audi, R. Hoekstra, Data Nucl., Data Tables 39, (1988) 281.

[15] Z Wang and Z. Ren, Phy. Rev., C 71 (2005) 5432.

[16] Z. Wang, Z. Ren, Y. fan, Phy. Rev., C 73 (2006) 14610-1.

[17] X Roca- Maza, M Centelles, F. salvat, X.Vinas, Phys. Rev., C 78 (2008) 44332.

[18] S. Karataglidis and K. Amos, Phys. Lett., B 650 (2007) 148.

[19] Y. Chu, Z. Ren, T. Dong, Z. Wang, Phys. Rev., C 79 (2009) 44313-1

[20] A. A. Al-Rahmani and H. Hussein, Iraqi Journal of Science, 55 4B, (2014) 1868.

[21] A. K. Hamoudi, M. A. Hassan, A. R. Ridha, PRAMANA- Journal of Physics Indian Academy of Sciences, 78, 5 (2012) 737-748.

[22] A. A. AL-Rahmani, International Journal of Science and Research, IJSR, 5, 1, (2016) 741. / A. A. AL-Rahmani, Indian J. Phys. (2016).

[23] N. G. Shevchenko, A. A. Khomich, Yu. Buki A., V. N. Polishchuk, B. V. Mazanko, Yu. A. Kasatkin, Sov. Nucl Phys., 27 (1978) 159.

[24] H. De Vries, C. W. De Jager, C. De. Vries. At. Data Nucl. Data Tables. 36, (1987) 495.

[25] B. A. Brown, R. A. Radhi, B. H. Wildenthal. Phys. Rep., 101, 5 (1983) 313-358

[26] H.C Moustakidis and S.E. Massen, Phys. Rev., C 62 (2000) 34318-1 34318-7.

[27] M. Dal Ri, S. Stringari, O. Bohigas. Nucl. Phys., A376 (1982) 81.